

















\$380 Proper Divot Pattern Easel See pg. 28



Brazilian Walnut

GS2000

Bucket of

Directional Markers

pg. 78

\$382 Proper Divot Pattern Easel See pg. 28



GP1350

Invitational Podium

pg. 66

GT2526 Century Curve Top Trash Container pg. 85



GSCS108 Century Shoe Cleaner pg. 76



GCW105 Square Club Washer

pg. 48

GW3600 Medium ice/cooler Box pg. 100



GT2025 The Baywood Trash Container

pg. 86

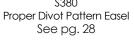
GW3500 Small ice/cooler Box pg. 100

GB200 Range Ball Crate Dispenser pg. 70

GC100-15 Clock Easel See pg. 21



GC307 Clock Easel See pg. 21







GC101-15

Single-Sided Clock



Our laminated plastic signs measure 10"x 10"x1/2" and incorporate multiple layers of contrasting colors for bold looks and enhanced visibility. They're virtually maintenance free and will never rot or delaminate—even after sustained exposure to cold or hot environments. They'll handle just about any abuse and are available in a color palette that is virtually limitless. Stock colors are shown to the right, but we can customize any sign to suit your needs and style.

\$100 Series Fairway Signs

\$100 - Single Sided Fairway Sign, 10" x 10" x 1/2"

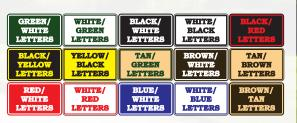
\$100D - Double-Sided Fairway Sign, 10" x 10" x 1/2"

\$100C - Fairway Sign with Custom Message, 10" x 10" x 1/2"

\$100A - Double-Sided Arrow Shaped Sign, 10"x10"x1/2"

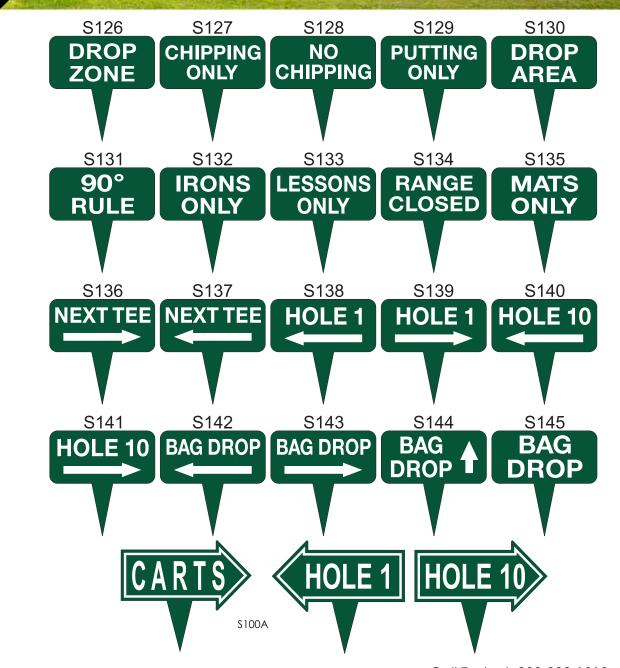
\$125 - Economy Single-Sided Fairway Sign, 10"x10"x1/4"

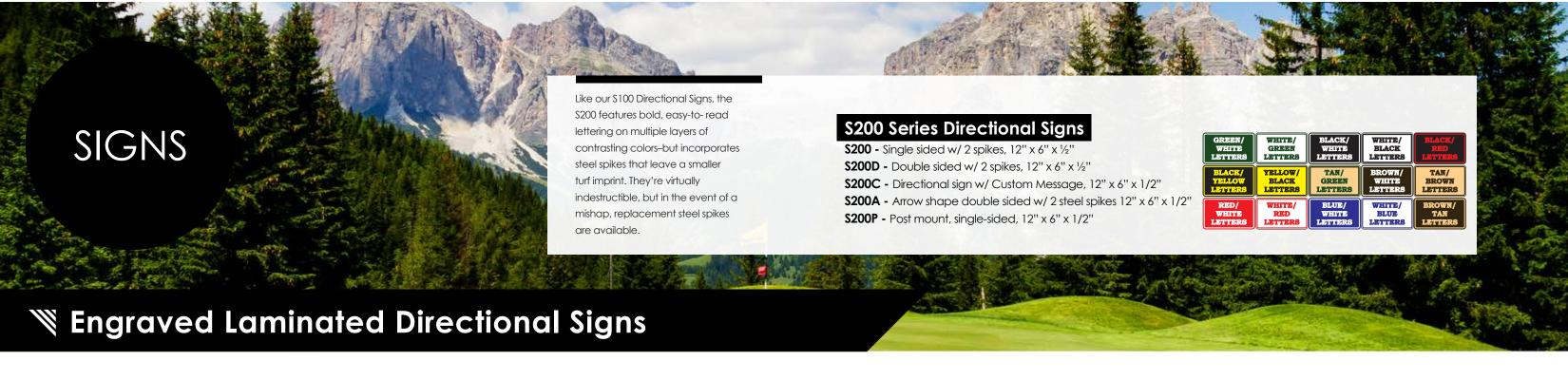
\$125D - Economy Double-Sided Fairway Sign, 10"x10"x1/4"

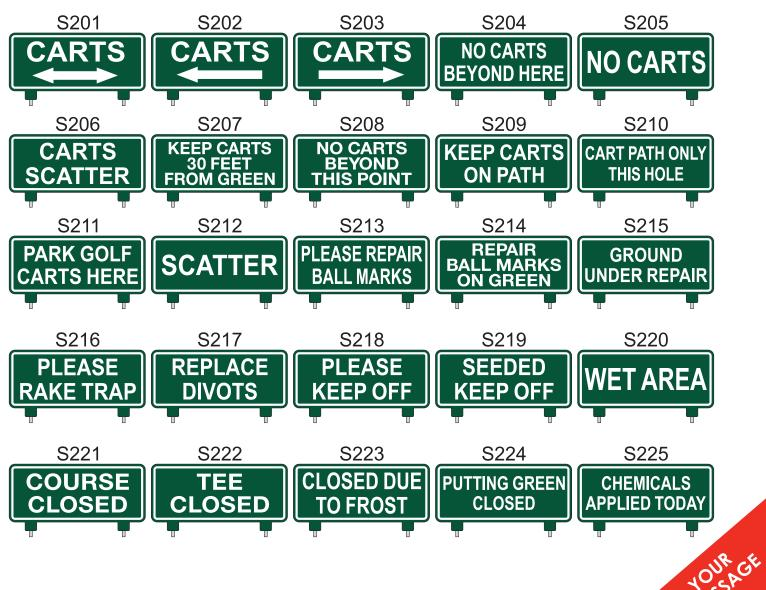



▼ Engraved Laminated Directional Signs













If you subscribe to the notion that bigger is better, our \$400 Directional Signs are a great choice. They offer the same features and benefits as our \$200 Directional Signs, but measure 15 x 9 x ½" for enhanced visibility. Easy to install, easy to clean and easy on the eyes.

S400 Series Directional Signs

\$400 - Single sided w/ 2 steel spikes, 15" x 9" x ½"

\$400D - Double sided w/ 2 steel spikes, $15" \times 9" \times \frac{1}{2}"$

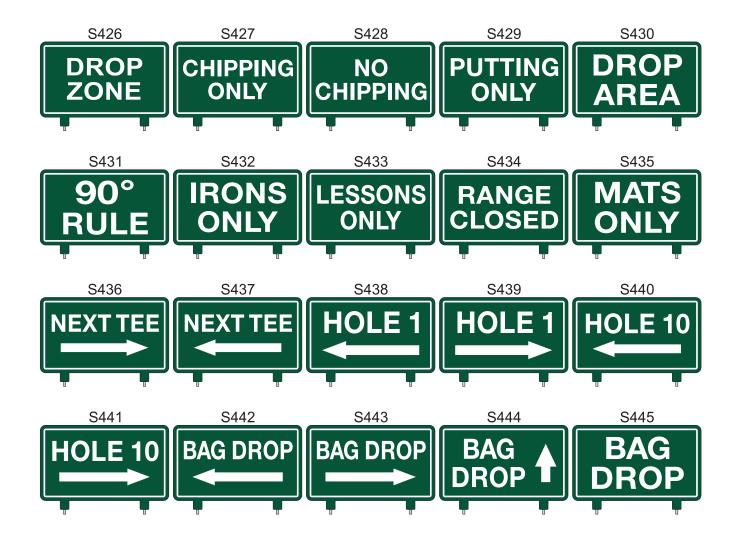
\$400C - Directional sign with custom message, 15" x 9" x ½"

\$400P - Post-Mount, Single-Sided, 15" x 9" x 1/2"



▼ Engraved Laminated Directional Signs







Our \$700 Ellipse Series signs are not only stylish, but with an integrated hand grip, are functional as well. A one-hand grab is all that is necessary for relocation or re-installation, and like our other products, are easy to maintain and look great for years to come. Choose from steel spikes that push easily into the turf, or a single post configuration (available in 12" and 18" lengths). Add a touch of elegance with our metallic fill option. (See page 13)

S700 Ellipse Series Directional Signs

\$700 - 12"x 9"x 1/2" Single -Sided, Post Mount on 2"x2"x12"

\$700D - 12"x 9"x 1/2" Double-Sided, Post Mount on 2"x2"x12

\$700C - 12"x 9"x 1/2" with Custom Message on 2"x2"x12 **\$725** - 12"x 9"x 1/2" Single-Sided, Post Mount on 2"x2"x18"

\$725D - 12"x 9"x 1/2" Double-Sided, Post Mount on 2"x2"x18"

\$725C - 12"x 9"x 1/2" with Custom Message on 2"x2"x18"

\$750 - 12"x 9"x 1/2" Single Sided with 2 Steel Spikes

or on Posts.

\$750D - 12"x 9"x 1/2" Double Sided with 2 Steel Spikes

\$750C - 12"x 9"x 1/2" with Custom Message & 2 Metal spikes

Available with Spikes



Section 1 Engraved Laminated Directional Signs



S750-26 S750-27 S750-28 S750-29 **DROP** NO ADAPTIVE **PUTTING** CHIPPING 5 CARTS CARTS CHIPPING **ZONE** ONLY ONLY S750-30 S750-33 S750-31 S750-32 ON PAT **IRONS** ESSONS S700 (DROP AREA 90° RULE **ONLY ONLY** S750-34 S750-35 S750-36 S750-37 **RANGE NEXT TEE NEXT TEE** MATS ONLY **CLOSED** S750 S750-38 S750-40 S750-41 S750-39 **PLEASE** KEEP CARTS **HOLE** 10 HOLE 1 HOLE HOLE 10 ON PATH S725 **PLEASE** S750-42 S750-43 S750-45 S750-44 **KEEP CARTS** ON PATH BAG DROP BAG **BAG DROP** BAG DROP DROP

JFMGolf.com Call Today! 909-902-1012



Our \$800 Quad Series features the same multi-layer laminated construction and features as the \$700 Ellipse Series, but with an angular design that speaks to your style. An integrated hand grip draws the eye to bold lettering, and makes it easy to pull these signs for re-location or re-installation. Also available mounted on a 12" or 18" post for enhanced visibility on uneven terrain.

S800 Quad Series Directional Signs

\$800 - Single-Sided Post Mount on 2"x 2"x12"

\$800D - Double-Sided Post Mount on 2"x 2"x12"

\$800C - Custom Message on 2"x 2"x12"

\$825 - Single-Sided Post Mount on 2"x 2"x18

\$825D - Double-Sided Post Mount on 2"x 2"x18"

\$825C - Custom Message on 2"x 2"x18"

\$850 - Single-Sided with two steel spikes, 12"x10"x1/2"

\$850D - Double-Sided with two steel spikes, 12"x10"x1/2"

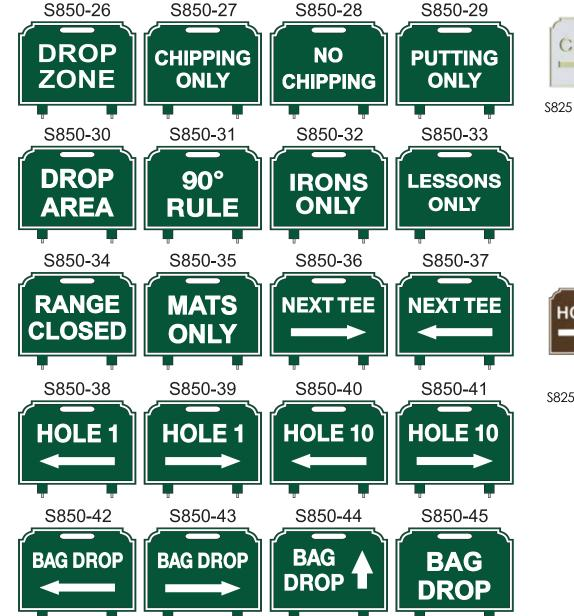
\$850C - Custom Message with two steel spikes, 12"x10"x1/2"

Available with Spikes or on Posts



Tengraved Laminated Directional Signs





CARTS



Engraved Laminated Directional Signs with Metallic Fill add a touch of elegance to our engraved, laminated signs with our Metallic Fill option. Available in Silver, Copper or Gold finishes that tell your guests thev've arrived.

(Please specify single or double sided, with or without post and post length when ordering).

SGP Metallic Fill

\$100GP - Fairway Sign with Metallic Fill, 10"x10"x1/2"

\$200GP - Directional Sign with Metallic Fill, 12"x6"x1/2"

\$400GP - Directional Sign with Metallic Fill, 15"x9"x1/2"

S700GP - Ellipse Sign with Metallic Fill, 12"x9"x1/2"

S750GP - Ellipse Sign with Metallic Fill on 2"x2" post

\$800GP - Quad Sign with Metallic Fill, 12"x10"x1/2"

\$850GP - Quad Sign with Metallic Fill on 2"x2" post

Enter/Exit Signs Recycled Plastic Lumber, engraved and filled

GS1012E - Enter Stake 2"x2"x12", engraved

GS1012X - Exit Stake 2"x2"x12", engraved

GS1018E - Enter Stake 2"x2"x18", engraved

GS1018X - Exit Stake 2"x2"x18", engraved

G\$1024E - Enter Stake 2"x2"x24", engraved

GS1024X - Exit Stake 2"x2"x24", engraved

GS1512E - Enter Stake 4"x4"x12", engraved

GS1512X - Exit Stake 4"x4"x12", engraved

GS1518E - Enter Stake 4"x4"x18", engraved

GS1518X - Exit Stake 4"x4"x18", engraved

GS1524E - Enter Stake 4"x4"x24", engraved

G\$1524X - Exit Stake 4"x4"x24", engraved

The Engraved Laminated Directional Signs







Metallic Gold

Metallic Silver & Copper







GS1012E

GS1012X

GS1018E

GS1018X GS1024E

GS1024X



GS1512E GS1512X GS1518E GS1518X GS1524E GS1524X



SC101 - Exit Stake Laminated Plastic with Spike 2"x2"x18"



Directional Markers

GS2000

Bucket of markers with 4" vinyl cap on recycled plastic 2"x2"x8" post. Delivered to you in quantities of 25 in a handy reusable bucket. Available in Green/White, Blue/ White, Red/White, & Yellow/White.



S1000

\$1000 - Custom Directional Signs This is a small sampling of the many signs we make at our in house signs center. We can custom make just about any sign. If you do not see something you are looking for, give us a call.


S2000

\$2000 - Custom HOA Signs Great for the golf course, parks and home owner's associations. We can make anything for your course, HOA or community needs.

\$3000 - Custom Park Signs Great for the golf course, parks and home owner's associations. We can make anything for your course, HOA or community needs.

S3000

Posts GS1536 - 4x4x36" G\$1548 - 4x4x48"



BLACK LETTERS

WHITE LETTER

WHITE/ BLUE LETTERS

YELLOW BLACK

G\$1560 - 4x4x60"

GS1572 - 4x4x72"

TAN/ GREEN

W Custom Signs




Personalize your property. We can create custom signs for your course, resort, park or HOA in a wide range of colors, shapes and styles to suit your specific needs. Call for details.























WARNING: NO LIFEGUARD ON DUTY • NO DIVING ALLOWED **POOL CAPACITY 30 SPA CAPACITY 10 SAVING A LIFE SPA RULES POOL RULES**



1- All persons using pool do so at own risk. We are not responsible 2- Children under 14 must be supervised by an adult. 3-No glass in pool area. Unbreakal containers only.

4-No drinks or food in pool area. 5-Unnecessary noise not permitted 6- No running – No pushing. 7- Dispose of all trash in reco

ESCUE BREATHING STEP

FOR EMERGENCY HEL



Stop Signs

\$5000 - Welcome and Entrance Signs

\$2024 - Combination Directional/Stop Sign, 18"x24"

\$2018 - Combination Directional/Stop Sign, 12"x18"

\$2124 - Stop Sign and 30"x30" backer mounted on two 4x4" x 84" recycled plastic lumber posts

\$925-12 - Laminated Plastic Stop Sign,12"

\$925-15 - Laminated Plastic Stop Sign,15"

\$925-18 - Laminated Plastic Stop Sign,18"

\$925-24 - Laminated Plastic Stop Sign, 24"

Posts


GS1536 - 4x4x36"

GS1548 - 4x4x48"

G\$1560 - 4x4x60"

GS1572 - 4x4x72" GS1584 - 4x4x84"

GS1596 - 4x4x96"



V Custom Course & Entrance Signs





Welcome & Entrance Signs

Unlimited sizes, shapes and colors. Call for a quote and let us design your perfect sign.



Directional Stop Sign w/ logo

\$2024 - 18" x 24" - add your post.



Personalize your property. We can create custom signs for your course, resort, park or HOA in a wide range of colors, shapes and styles to suit your specific needs. Call for details.



Stop Sign

S2018

12" x 18" Stop Sign inset on laminate plastic 18" x 24"





Custom Course Layout Signs

Customized to your needs. Unlimited sizes and colors available and add posts or backers to complete the look. Common sizes are 48" x 48", 48" x 60", and 48" x 72" but any size can be created for your personal look.



Stop Sign

S2124

24" Stop Sign and a 30" x 30" backer mounted on 2 - 4 x 4 x 84" recycled plastic posts. Custom Sizes Available



Laminate Plastic Stop Signs

S925-12 - 12"

S925-15 - 15"

S925-18 - 18"

\$925-24 - 24"

JFMGolf.com Call Today! 909-902-1012



Our popular yardage easels are made from engraved, laminated plastic and are extraordinarily durable in any climate. Easy to clean and maintain, these easels are available in 16"x24", 22"x32" and 32"x40" sizes. Choose from a wide variety of stock colors, or personalize it with your own logo.

(Please note: Additional fees apply to all easels depending on the setup, Call us today and let us design a custom easel for you!)

Yardage Easels

\$350 - Single-Sided Today's Yardage Easel features up to nine positions. 22"x32"

\$350D - Double-Sided Today's Yardage Easel features up to nine positions. 22"x32".

\$351 - Single-Sided Today's Yardage Easel features up to six positions. 16"x24".

\$351D - Double-Sided Today's Yardage Easel features up to six positions. 16"x24".

\$352 - Single-Sided Today's Yardage Easel features up to 12 positions and incorporates a 12" or 15" clock.

\$352D - Double-Sided Today's Yardage Easel features up to 12 positions and incorporates a 12" or 15" clock.

\$360 - Our Custom Easel with Arch Trim. Customize it in any size, with or without a clock of your choice and your logo.

▼ Yardage Easels





S351-4



S350-6L





WHITE/ GREEN LETTERS

BLACK

BLACK LETTERS

TAN/ GREEN

S350-4CL



\$350-6





\$352-5L









Laminated Plastic Clock Easels

\$370 - Custom Directional Clock Easels made to fit your specific needs. Can be made any size, with the backer color of your choice.

GC100-15 - Single-Sided 15" Clock

GC100-15D - Double-Sided 15" Clock

GC302 - Single-Sided 18" Clock Easel

GC303 - Double-Sided 18" Clock Easel

GC307 - Single-Sided 15" Clock Easel

GC308 - Double-Sided 15" Clock Easel

GC225 - Single-Sided 18" Clock Easel with arch and 2"x2" frame. Add your logo for a personal touch!

GC225D - Double-Sided 18" Clock Easel with arch and 2"x2" frame.

GC225C - Clock Easel with 18" Clock, arch and 2"x2" frame. Call us and we can customize one for you today!

V Custom Clock Easels & Signs

S370







S370









WHITE/ BLACK LETTERS

WHITE/ BLUE LETTERS

WHITE/ GREEN





GC225



GC100-15



GC307

ADD VOS AC

21



It's time to play. Our classic design clocks are large and easy to read for any player. They are available in 15" and 18" sizes and can be mounted to a recycled backer and post in your choice of five colors.

Clock on Post & Base

GC101-15 - Single-Sided Clock on Post, 15" Bronze Clock with plastic lumber backer and post

GC101-18 - Single-Sided Clock on Post, 18" Silver Clock

GC101-15D - Double-Sided Clock on Post, 15" Bronze Clock with plastic lumber backer and post

GC101-18D - Double-Sided Clock on Post, 18" Silver Clock

Laminated Course Rule Signs

\$1200 - Pace of Play sign, 18"x24"x1/2" and includes a clock.

\$1200C - Our \$1200 sign customized to fit your needs. Includes logo and clock.

\$1300 - Green Speed sign includes 1 set of changeable numbers on an aluminum slide. 12"x12"x1/2".

\$1400 - Today's Course Rules sign, 22"x32"x1/2". Includes up to six rule tiles and you can add the clock of your choice. Customize with any size or color and add your logo for an additional fee.

\$1400GP- Our \$1400 sign with gold metallic poured letters.

\$1500 - Today's Pin Placement sign includes 1 set of changeable numbers on an aluminum slide. 12"x12"x1/2".

GC305 - Double sided 22"x32" clock easel includes clock and logo.

V Clock Stands & Signage



CLOCK 15 15" Clock with Bronze trim and temperature gauge



CLOCK 18 18" Atomic Clock, Bronze trim auto clock with temperature



GC101-18 Clock on Post, 18" Bronze Clock with plastic lumber backer and post



GC101-15 Clock on Post, 15" Bronze Clock with plastic lumber backer and post



S1400GP



S1400



Lost your easel numbers or directional tiles, or need to purchase more? We've got you covered-and they're available in many sizes. The most popular are the 2" and 3" numbers and the 3"x18" directional tiles, but we can customize anything.

Replacement Easel Numbers

\$350-1N - 2"x2" Number

\$350-2N - 2"x3" Number

\$350-3N - 3"x3" Number

Rule Tiles

\$1400-212 - 2"x12" Rule Tiles

\$1400-312 - 3"x12" Rule Tiles

\$1400-318 - 3"x18" Rule Tiles

Aluminum Number Sliders

SLIDE26 - Aluminum Slide 2"x6"

SLIDE36 - Aluminum Slide 3"x6"

SLIDE318 - Aluminum Slide 3"x18"



KEEP PACE OF PLAY YOUR TEXT HERE

LOCATION NUMBER 1 TODA WINTER RULES

CART PATH ONLY

CHEMICALS APPLIED TODAY

REPLACE DIVOTS 90° RULE

PLAY THE BALL DOWN

FROST DELAY

MATS ONLY TODAY

COURSE CLOSED

YOUR TEXT HERE

YOUR TEXT HERE



S1300

Greens Speed Sign can be made any size or color. Add your logo!



S1500

Pin Placement sign can be made any size or color. Add your logo!



S1200




S1200C



Our laminate plastic signs are made of multiple layers of contrasting colors. Virtually maintenance free and will not rot or delaminate. They will handle just about any abuse and are available in unlimited colors. Stock colors shown to the right. These signs available in ½" and ¾" upon request. Tee Signs include logo, hole number, par and yardages. Hole layout additional.


SC400 - Beveled Tee Sign, 18x24x1/2"
SC400HL - With Hole Layout 18x24x1/2"
SC410 - Deluxe Tee Sign, 18x24x1/2"
SC410HL - With Hole Layout, 18x24x1/2"
SC420 - Bell Curve Tee Sign, 18x24x1/2"
SC420HL - With Hole Layout, 18x24x1/2"
SC430 - Arch Tee Sign, 18x24x1/2"
SC430HL - With Hole Layout, 18x24x1/2"



Posts GS1536 - 4x4x36"

G\$1548 - 4x4x48"

GS1560 - 4x4x60" **GS1572 -** 4x4x72"




Custom Tee Signs
















SC400

















SC420

SC430

25 JFMGolf.com



Our laminate plastic signs are made of multiple layers of contrasting colors. Virtually maintenance free and will not rot or delaminate. They will handle just about any abuse and are available in unlimited colors. Stock colors shown to the right. These signs available in 1/2" and 34" upon request.

Proper Divot Signs

\$382 - Proper Divot Pattern Easel, Single-Sided, 22"x32" with arch trim and 2"x2" frame

\$382D - Proper Divot Pattern Easel, Double-Sided, 22"x32" with arch trim and 2"x2" frame

\$380 - Proper Divot Pattern Easel, Single-Sided, 16"x24

\$380D Proper Divot Pattern Easel, Double-Sided, 16"x24

\$3180-12x18 Proper Divot Pattern sign 12"x18" with 2 spikes

\$3181-12x18 Proper Divot Pattern Sign 12"x18' with fin for surface mount


GREEN YELLOW TAN/ GREEN BROWN WHITE LETTERS LETTERS BLUE/ WHITE LETTERS WHITE/ BLUE

Posts

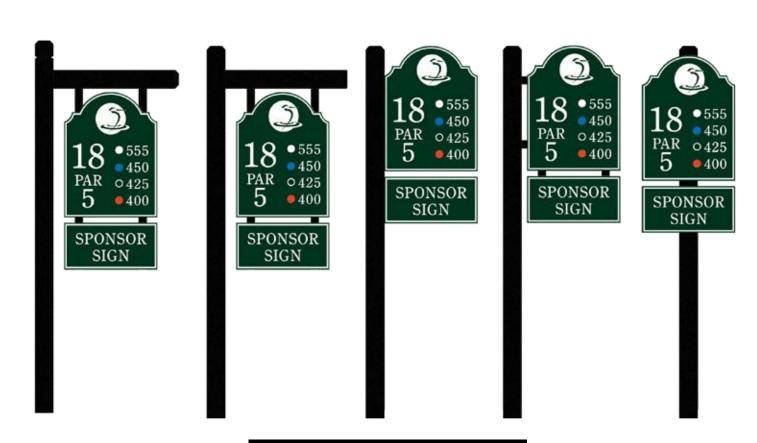
GS1536 - 4x4x36"

GS1548 - 4x4x48" GS1560 - 4x4x60"

GS1572 - 4x4x72"



№ Custom Tee Signs



Custom Post Options

These custom post options are a great addition to your tee signs, and we have five styles to choose from.

SP2501F - Arm Style Post with Fluted and Chamfered Top.

SP2502 - Arm Style Post with Chamfered Top.

SP2503 - Side Mount Style Post with Chamfered Top.

SP2504 - Extended Side Mount Style with Chamfered Top.

SP2505 - Direct Face Mount Style with Chamfered Top.

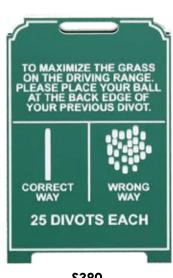




S3180



S382



S380



JFMGolf.com Call Today! 909-902-1012



Custom Range Signs

GSD100 - Custom Driving Range Signs Choose from many styles & color schemes.



Driving Range Distance Markers

GM170


Engraved, laminated plastic 48"x30" with two 2"x4" posts

GM180-48

Engraved, laminated plastic sign, 10"x48" mounted on an 8" Steel U-channel

Yellow/Black

Yellow/Black
Green/White








Distance Marker

GSDM100 - Driving Range Distance Marker Available in aluminum, bronze or laminate.

29 | JFMGolf.com Call Today! 909-902-1012 | 30




Posts with the most. Our rugged recycled plastic 4"X4" posts available in the color of your choice. Order in the stock sizes shown or in any custom length up to 144". Our sign posts also work great as traffic diverters around your course. Capital, deluxe or pyramid tops are available in black, white, or copper.

Decorative Posts



Fairway Posts

GM200-32 - Plain 4" x 4" x 32" GM200-48 - Plain 4" x 4" x 48" **GM200-60 -** Plain 4" x 4" x 60" GM200N-32 - Numbered 4" x 4" x 32" GM200N-48 - Numbered 4" x 4" x 48" **GM200N-60 -** Numbered 4" x 4" x 60" **GM200S -** 4" x 4" x 12" ground sleeve






Yardage Markers

GM100 - 8" x 12" numbered GM101 - 8" x 12" plain

Available in many color combinations. Can be ordered with your choice of numbers or plain. Made from engraved laminated plastic. Each marker comes with 2 spikes for turf. Concrete mount optional.



GS1512CP - 4"x4"x12" Fluted with Capital top GS1518CP - 4"x4"x18" Fluted with Capital top GS1524CP - 4"x4"x24" Fluted with Capital top GS1512FSP - 4"x4"x12" Fluted with Deluxe top GS1518FSP - 4"x4"x18" Fluted with Deluxe top GS1524FSP - 4"x4"x24" Fluted with Deluxe top

Call Today! 909-902-1012

GS1512FP - 4"x4"x12" Fluted with Pyramid top

GS1518FP - 4"x4"x18" Fluted with Pyramid top

GS1524FP - 4"x4"x24" Fluted with Pyramid top



GS1504-12" GS1504-18"

GS1504-24"

GS1504-32"

GS1504-36"

GS1504-48" GS1504-60"

GS1504-72"

GS1504-84"

GS1504-96"

GM121 - 15" plain



Custom Bronze Yardage Marker

SB201 - Call for a Quote

Custom Aluminum Yardage Marker

SB202 - Call for a Quote

Aluminum Pyramid Marker

SB110A - Call for a Quote

Bronze Pyramid Marker

SB110B - Call for a Quote

Custom Bronze Info Sign

SB120B - Call for a Quote

Custom Aluminum Info Sign

SB120A - Call for a Quote

Custom Bronze & Aluminum Signs



Yardage Markers - SB201, SB202









Pyramid Markers - SB110A, SB110B





















33 | JFMGolf.com Call Today! 909-902-1012 | 3

Bag Racks

Folding Bag Stand

GBR100

Folding Bag Stand constructed with 2"x2" frame. Folds for easy storage and stacking.



Folding Bag Stand

Single Post Bag Stand

GBR105

14"w x 16"d x 36"h

Single Post Bag Stand anchored with steel spikes.

GBR107

One of our most popular Bag Stands and folds for easy storage. 16"w x 21"d x 28"h

JFMGolf.com



Folding Bag Stand w/ Logo

GBR107C

Bag Stand with logo. Give us a call and let us customize one for you! 16"w x 21"d x 28"h



It includes one cup holder and can be configured with options like alignment stick holes or club rest notches. 19"w x 21"d x 28"h



All plastic products are made with recycled plastic

GBR108C

Same as our regular GBR108, but with your logo. We offer many different options for logo backing plates, and depending on your logo, we can engrave, inlay or add a bronze plaque. Call for details. 19"w x 21"d x 28"h



Folding Bag Stand w/ 2 Cup Holders

GBR109

Folding Bag Stand includes 2 cup holders. This can be configured with options like alignment stick holes or club rest notches. 24"w x 21"d x 28"h



Century Bag Stand

GBR110

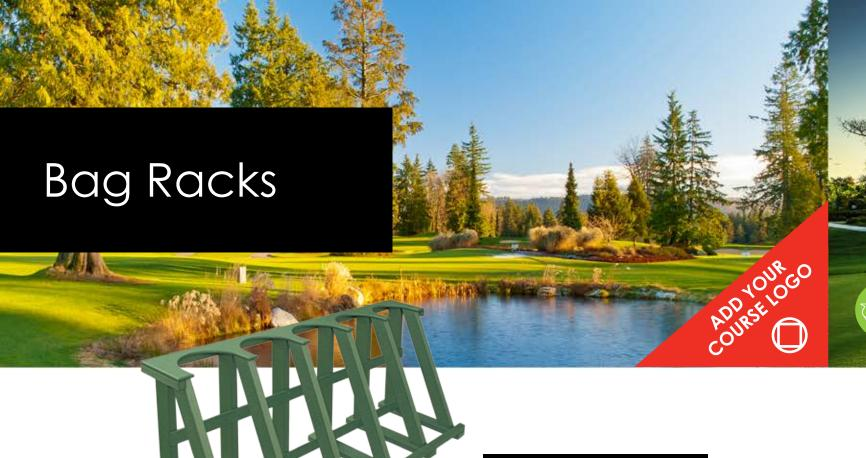
Century Folding Bag Stand. This design includes one cup holder and features club rest notches. Included is the stylish routed backing plate which can be plain or with your logo. 19"w x 21"d x 28"



Cat Bag Stand

GBR112 - Our exclusive Bag Stand folds for easy storage and has a stylish top. **GBR112-1** - Our exclusive Bag Stand folds for easy storage with one cup holder. GBR112-2 - Our exclusive Bag Stand folds for easy storage with two cup holders.

Call Today! 909-902-1012



Club House Bag Racks

GBR140

Club House Bag Rack. Heavy duty 2"x 4" construction holds five bags. These racks can be placed back to back or end to end for busy bag drop areas. 72"w x 32"d x 32"h



GBR165

The Imperial Bag Rack is a favorite because of its beautiful design. It can be built to hold up to eight bags.

> **GBR165-5 -** Holds 5 bags. 74" x 18" x 46" **GBR165-6 -** Holds 6 bags. 90" x 18" x 46" **GBR165-7 -** Holds 7 bags. 106" x 18" x 46" **GBR165-8** - Holds 8 bags. 122" x 18" x 46"



Imperial Bag Rack w/ Logo

GBR165-6C

Our favorite Imperial Bag Rack Holds 6 bags and includes your logo. 90" x 18" x 46"



GBR145 - This lightweight Modular Bag Rack can be ordered to hold three or five bags.

GBR145-3 - Holds 3 bags. 44" x 34" x 18" **GBR145-5 -** Holds 5 bags. 68" x 34" x 18"

Deluxe Club House Bag Rack

GBR160-3 - 3 Position, 46" x 18" x 36" **GBR160-5 -** 5 Position, 73" x 18" x 36" **GBR160-8 -** 8 Position wall mount, 112" x 18" x 36" Made from durable plastic lumber like all our furnishings.



GBR180 - Permanent Mount Bag Rack. 72" x 36" x 36" **GBR200 -** Portable Mount Bag Rack. 72" x 36" x 36" This Bag Rack can be custom ordered in several configurations. It can be single or double sided, portable as shown or without feet for permanent mount.



GBR170

Holds 5 bags. Call for additional options. 74" x 18" x 32"



GB1004 - 4ft. Long GB1005 - 5ft. Long GB1006 - 6ft. Long

High Back Bench constructed with sturdy molded legs and 2"x4" slats. Ships knocked down and includes stainless steel hardware. Can be personalized with custom engraved slats and is offered in a variety of lengths.



Mall Bench

GB1104 - 4ft. Long

GB1105 - 5ft. Long GB1106 - 6ft. Long

Mall Bench constructed with rugged molded legs and 2"x4" slats. Ships knocked down and includes stainless steel hardware.









Heritage Bench

GB1012-4 - 4ft. Long GB1012-6 - 6ff. Long

Built with 2"x 4" construction and slatted seat back. Shipped fully assembled and can be customized with a logo or memorial message. Available in two sizes.





Anchored Mall Bench

GB1604 - 4ft. Long GB1607 - 7ft. Long

4"x4" in-ground legs with 2"x4" slats. Shipped knocked down with stainless hardware.

Anchored High Back Bench

GB1024 - 4ft. Long GB1026 - 6ft. Long

Anchored High Back Bench. 4"x4" in-ground legs with 2"x4" slats on the seat and back. Ships knocked down.

Standard Picnic Table

GB1700-6 - 6 foot Table Tabletop - 72" W x 29" D x 31" H Overall - 72" W x 60" D x 31" H GB1700-8 - 8 foot Table

Tabletop - 96" W x 29" D x 31" H Overall - 96" W x 60" D x 31" H

Standard Picnic Table crafted with our rugged plastic lumber throughout. The color is built and will never fade. Stainless steel hardware is included saving the worry about unsightly rust stains. Ships knocked down to save on shipping. Instructions are included. Custom sizes available.

Hexagon Table

GB1900

Hexagon Picnic Table. Solid, heavy-duty plastic lumber construction available in a variety of colors. It ships knocked down to save on shipping and comes with hardware and instructions.



GAC105

Heavy plastic lumber construction ships fully assembled.

Round Side Table

GAC106 18" x 18" x 19" Round Recycled Plastic Table.

Rectangular Side Table

GAC107 19" x 24" x 19" Rectangular Recycled Plastic Table.



Foot Stool **GAC103**

Relax and put your feet up while sitting in your Adirondack Chair.



Double Contoured Adirondack Chair & Table

GAC110

Ships fully assembled and is available in a range of colors.





Cafe Style Table and Chairs

CFD1600-4Cafe Style Table and Chairs. All plastic lumber construction with 4 chairs. Available in all colors.

Cafe Style Table and Chairs

CFD1600-6

Cafe Style Table and Chairs. Includes 6 chairs in your choice of colors.



Mall Style Bench

CFB1006

Mall style Bench 6 ft. Ships knocked down to save shipping fees.

High Back Bench

CFB1106

High back bench features slatted back and seating area.





Bike Rack

CFBR100

Recycled plastic bike rack made to last

JFMGolf.com Call Today! 909-902-1012





Cafe Table & Chairs

CFD1500-4

Square Style Cafe Table and Chairs. Includes 4 slatted chairs.



Dining Table

CFD1200-6

7-Piece Dining Set

Create a relaxing outdoor dining space with the Vineyard 7-Piece Dining Set. This all-weather dining set seats up to six and features comfortably arched chairs great for relaxing in long after dessert has been served.



Patio Collection

CFDS100 - Deep Seating Chair with arms. Includes cushions.

CFDS101 - Deep Seating Foot Stool with cushion.

CFDS102 - Deep Seating Love Seat with cushions. **CFDS103** - Deep Seating Sofa with cushions.

CFDS110 - Side Table

CFD\$112 - Coffee Table



Fire Pit & Adirondacks

CFAF1004

Fire Pit with Adirondack Chairs. The fire pit can be propane or natural gas fed for warm comfort on cold nights. Round table with Fire Glass and a glass surround. Includes 4 chairs.



The Cottage Collection

CFAD1212 - Table & Chair Set

CFAC1212 - Each Chair Separately Designed for sunkissed celebrations and smaller families, this versatile all-weather dining set is a welcoming scene for any alfresco occasion.



CFB1206

6' ft. bench made from recycled plastic with a slatted seat and back.



Lounge Set

CDLC101 - Beach Side Lounge Chair, slatted with arm rests.
CFLC102 - Side Table





Country Living Legacy Rocking Chair Set

CFCL1200

Legacy Rocking Chair 3-Piece Set.

3 piece set Upgrade your front porch with the Country Living



CFCL1800

Few things are better than a beautiful meal served outside. Set the scene for more of them with this all-weather set that brings open-air dining to your backyard.



Lakeside 3-Piece Round Bar Arm Chair Set

CFLS2400

Your porch, patio, or balcony deck will become a relaxing retreat in no time at all when you bring this Lakeside set into the scene. Sit back and relax and enjoy.



Lakeside 6-Piece Farmhouse Dining Set with Bench

CFLS4100

Channel the ease of waterfront living with this weatherproof Lakeside 6-Piece Set. Made for comfort and four-season durability, this set allows for flawless outdoor entertainment.



Country Living Deep Seating Ottoman

CFCL2350

A comfortable, inviting place to linger and take in the fresh air, this deep seating ottoman is as cozy as can be.



CFCL2300

From quiet morning rituals to cozy evening gatherings, this deep seating set creates an outdoor living space that invites and delights.

Lakeside 6-Piece Lounge Sofa Set

CFLS3700

Entertaining is easy with the Lakeside 6-Piece Lounge Sofa Set. With seating for up to seven, your guests will love relaxing in the weatherresistant cushions during every season.





GCW500 - Complete Club Washer

GCW501 - Container only

GCW502 - Replacement lid GCW503 - Liner only

Pro Series Round Club Washer. Rotomolded round container with a plastic lumber lid that is tough and durable. High quality internal brush unit scrubs clubs clean. 18" tall x 17" wide.

Can be ordered in custom colors at no extra cost.



Square Club Washer Enclosure

GCW120

Square Club Washer. Made from our rugged plastic lumber, it features a sturdy internal brush assembly. Ask us about adding your logo! 19" x 19" x 23" tall.



Club Washer

GCW110 18" x 18" x 19"

Round Slatted Club Washer. Plastic lumber slats and lid for long-lasting good looks. Incorporates an internal brush assembly that gets clubs clean.



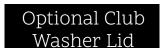
Plastic Club Washer

GCW150

Century Series Club Washer. Solid plastic lumber panels with 2"x2" frame and decorative arch. Houses internal brush assembly. Can be ordered in many colors and logo options. 19" x 19" x 23"

Replacement Brushes for internal club washers

GCW350 - Set of 2 brushes GCW355 - Single brush



GCW100-L

Ace Series Square Club Washer

GCW400 - Square rotomolded container with internal brush assembly and lid.

GCW401 - Container only

GCW402 - Replacement lid GCW403 - Brush support

GCW355 - Replacement Brush (2 required)

Our new molded plastic club washer with recycled plastic lid and the highest quality internal brushes. Can be ordered in custom colors at no extra cost. 16" x 16" x 20"



Square Club Washer

GCW105

Removable lid covers a bucket with a club support and handy scrub brush on lanyard. 18" x 18" x 34"

Replacement Scrub Brush **GCWB**



Raised Club Washer w/ Brush

GCW101

Slatted raised container houses a bucket with lid and scrub brush on a lanyard.

15" x 15" x 32"

Club Washer w/ Handbrush

GCW100-1 18" x 18" x 19"

This washer houses a bucket and has a club reach area to support the club while using the scrub brush on lanyard.



Round Slatted Divot Mix Container

GD1040 - with lid, bucket and scoop. 3.5 gal size. 14" x 14" x 14" **GD1050 -** with lid, bucket and scoop. 5 gal size. 14" x 14" x 17" **GD1060** - with lid, bucket and scoop. 10 gal size. 20" x 20" x 22"



Add your

own







Pro Series Round Divot Mix Container

GD500 - Complete divot mix container

GD501 - Container only GD502 - Replacement lid GD503 - Liner only

Rugged, round, and roto-molded. Container with lid and scoop. 17" x 18"

Can be ordered in custom colors at no extra cost.

Small Divot Mix Boxes

GD1010

3.5 gallon. Hinged Lid. Includes Scoop. 14" x 13" x 12" GD1011

2.5 gallon. Hinged Lid. Includes Scoop.











Ace Divot Mix Containers

GD400 - Complete divot mix container

GD401 - Container only

GD402 - Replacement lid

GD403 - Liner only

Our new molded divot mix container holds 9 gallons and has a recycled plastic lift off lid. 16 x 16 x 20" Can be ordered in custom colors at no extra cost.



Raised Divot Mix Container

GD1025 - 7 gal. All plastic lumber construction with hinged lid. Holds approximately 7 gal. 36"w x 15"d x 29"h

Raised Bulk Divot Mix Storage Box

GD1130

All plastic lumber construction with hinged lid. 39"w x 20"d x 33"w



GD1000

Great for tee areas, the GD1000 features all plastic lumber construction and features a hinged lid and included scoop. Holds approximately 5 gal. of mix.

19 1/2"w x 13"d x 12"h

7 Gal. Divot Mix Box

GD1005

A slightly larger box with the same features as our GD1000. Holds approximately 7 gal. of divot mix. 13"w x 18"d x 16"h



Raised Divot Mix Container

GD1004 - All plastic lumber construction on raised 2"x 2" legs for ease of access. Hinged lid and scoop included. Holds approximately 5 gal. of divot mix. 20"w x 15"d x 27"h



Raised Divot Mix Container w/ Angled Lid

GD1007 - 5 Raised Divot Mix Box with angled lid. Plastic lumber construction with extended 2"x2" legs. 5 gal. capacity.

22"w x 15"d x 27"h



GD1110

Our most popular divot mix storage box made from heavy-duty reinforced plastic lumber. 2"x2" frame, hinged lid. Holds up to 65 gal. of mix and features integrated handles to help with moving. 41"l x 18"w x 21"h





All plastic products are made with recycled plastic

Extra Large Storage Box

GD1112

This is the big brother to our GD1110. Heavy duty reinforced plastic lumber construction, available in several different colors. 21"h x 60"w x 18"d



Divot Mix Storage Box

GD1120

Our most popular large divot mix box, it features all reinforced plastic lumber construction with an internal frame for extra support. Heavy duty stainless strap hinges will last the life of the unit. 2 x 2 frame. 26"W x 41"L x 33"H



Large Heavy Duty Divot Mix Storage Box

GD1100

If you are looking for the strongest bulk storage box, you just found it. This burly box features with 4"x4" legs and a 2"x4" frame, solid panels and a hinged lid. 42" x 29" x 31"



Extra Large Heavy Duty Divot Mix Storage Box

GD1101

The big brother to the GD1100 that you can load with a tractor. All heavy duty reinforced plastic lumber with 4"x4" legs and 1"x4" frame. The split lid makes it easy to open, and stainless steel hinges help prevent rust and corrosion. 71"W x 28"D x 32"H



GD1530 Hinged lid. Includes scoop. 37" x 20" x 31"

Medium Bottle Storage Box

GD1300

Hold up to 25 bottles in this strong, plastic lumber box. It sits on 2"x4" legs and features a hinged lid. 28"L x 28"W x 27"H

Large Bottle Storage Box

All plastic products are made with recycled plastic

GD1350

With twice the capacity of our GD1300, this box features all plastic lumber construction on 2"x4" legs. Hinged lid for easy access. 27"W x 45"L x 26"H



Small Divot Bottle Caddie

GD1525

Divot Bottle Caddie. Holds 12 bottles and offers portable convenience. 17"W x 21-1/2"D x 18"H





GD1509

Small Divot Bottle Box plastic lumber with hinged lid. Holds 12 bottles. 22"W x 17"D x 18"H

Divot Mix Containers 0000000 GD1416 GD1475 **Divot Bottle Racks** can be ordered with two feet to make it portable, or 4"x4"x60" posts that mount permanently in-ground. Many sizes



Replacement Box for Single or Double Bottle Holder

GD1700

Holds 15 bottles and can be used by itself or with bottle caddie racks.

Divot Mix Bottles

GD1580 -Available in several sizes and options.

Tee Seed & Soil Caddie

STD18800 - Black **STD18900 -** Green

Seed Tube

GD1582

Lightweight for golfers to carry walking the course.



are available and we can custom make one special for you.

Portable Divot Bottle Station

GD1465

Raised on legs for easy access. 24 bottle capacity, divided for 15 full and 9 empty bottles. We can make it any style–call us today and let us make it special for you.



Divot Bottle Racks

GD1475 - Holds 24 bottles Box is 41"W x 16"D x 9"H

GD1480 - Holds 40 bottles Box is 48"W x 22"D x 9"H

GD1416 - Holds 16 bottles Box is 41"W x 12"D x 9"H

GD1478 - Empty bottle rack

GD1485 - Full & Empty w/ cutouts



Single Divot Mix Bottle Holder

GD1600

All plastic lumber construction. Holds 15 bottles. 29" x 18" x 35"



Double Divot Mix Bottle Holder

GD1650Side-by-side, holds 30 bottles. 58" x 18" x 35"



Dual Divot Bottle Holder

GD1675 with Full/Empty Trays. Holds 15 full and 15 empty.

7 JFMGolf.com Call Today! 909-902-1012 58



Buy 27 get 9 Free

Over 25 Years Experience of Flag Making!



Flags are among our most popular products, and for good reason. First and foremost, we make our flags in the U.S.A. out of 400 denier nylon, which is twice as strong as the industry standard. Custom embroidering is performed in-house, and we also offer a silk screening service so you can get a personalized product built to your exact specifications.

Moreover, our flags are built to last. In addition to the highest quality fabric available, our flags are zig-zag and triple stitched, with reinforced corners to prevent fraying in sustained winds. They're also mildew and UV resistant, so they'll stay looking new for years. Finally, because we build our flags in house, custom work can be turned around in two weeks or less–and priority service is available. Please call for details.

- 400 Denier UV Protected Nylon
- Triple Stitched
- Soft Pockets replace hard Tubes
- Soft Pocket allows for washing or framing your flags.
- Unlimited Colors and Combinations

Practice Green Flags

GPF1100 - Solid Embroidered **GPF1200 -** Solid Embroidered with Handle

GPF1100D - Double Sided Solid Embroidered

GPF1250 - Handle/Border Embroidered

































GRF1100 - Solid Embroidered **GRF1200** - Solid Embroidered with Handle

GRF1250 - Handle/Border Embroidered

GRF1100D - Double Sided Solid Embroidered **GRF1300** - Checkered Embroidered

GRF6000 - Diagonal Embroidered

GRF1299 - Add Name to Handle







Regulation Flags

GRF2100-1 - Solid 1 color screen

GRF2100-2 - Solid 2 color screen

GRF2100-3 - Solid 3 color screen

GRF2100-4 - Solid 4 color screen GRF2100-5 - Solid 5 color screen

GRF2100-6 - Solid 6 color screen

GRF2300-1 - Check w/ 1 color screen

GRF2300-2 - Check w/ 2 color screen

GRF2300-3 - Check w/ 3 color screen

GRF2300-4 - Check w/ 4 color screen

GRF2400-1 - Handle 1 color screen

GRF2400-2 - Handle 2 color screen

GRF2400-3 - Handle 3 color screen

GRF2400-4 - Handle 4 color screen

GRF2400-5 - Handle 5 color screen

GRF2400-6 - Handle 6 color screen

GRF2500-1 - Handle/Border 1 color screen

GRF2500-2 - Handle/Border 2 color screen

GRF2500-3 - Handle/Border 3 color screen

GRF2500-4 - Handle/Border 4 color screen

GRF2500-5 - Handle/Border 5 color screen

GRF2500-6 - Handle/Border 6 color screen

Practice Green Flags

GPF5000 - Practice Green Plain

GPF2100-1 - Solid 1 color screen

GPF2100-2 - Solid 2 color screen

GPF2100-3 - Solid 3 color screen

GPF2100-4 - Solid 4 color screen

GPF2100-5 - Solid 5 color screen

GPF2100-6 - Solid 6 color screen GPF2200-1 - Handle 1 color screen

GPF2200-2 - Handle 2 color screen

GPF2200-3 - Handle 3 color screen

GPF2200-4 - Handle 4 color screen GPF2200-5 - Handle 5 color screen

GPF2200-6 - Handle 6 color screen

GPF2300-1 - Handle/Border 1 color screen

GPF2300-2 - Handle/Border 2 color screen

GPF2300-3 - Handle/Border 3 color screen

GPF2300-4 - Handle/Border 4 color screen

GPF2300-5 - Handle/Border 5 color screen

GPF2300-6 - Handle/Border 6 color screen



































61

Flags

Plain Regulation Flags

GRF5000 - Solid Flag GRF5100 - With Handle

GRF5200 - Handle/Border

GRF5500 - Checkered **GRF6000** - Diagonal

GRF8000 - Range Flag

GRF9000 - Pennant Flag

Plain Practice Green Flags

GPF5000 - Solid Flag

GPF5100 - With Handle

GPF5200 - Handle/Border

GPF5500 - Checkered

Flag Sticks Available for all flags pg. 61-62



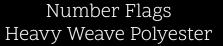












Red/White - set of 9 White/Red - set of 9 Yellow/Black - set of 9





Full Coverage Flags/Digital Customized Flags

Customized 250 Denier White Polyester - grommets set of 9 Customized Heavy-Weave White Polyester - grommets set of 9 Customized 250 Denier White Polyester - Tube-Lock set of 9 Customized Heavy-Weave White Polyester - Tube-Lock set of 9





Checkered w/ Tube Lock - set of 9 **Checkered Open Center w/ Tube Lock** set of 9



STD09800 - Ranger

STD09801 - Players Assistant STD09802 - Disabled Symbol

STD09803 - Marshal

STD09804 - U.S. Flag

Semaphore & Pennants Dupont Solarmx Nylon

200 Denier Semaphore - Grommets set of 9 True-Lock set of 9

Dual Numbered Semaphore - Grommets set of 9 True-Lock set of 9

Pennant - Grommets set of 9 / - True-Lock set of 9







STD26512

The Smart-Fit Ferrules STD26512

Laser Reflector STD26600

Replaces acom nut on all flag Sticks with 3/8 - 24 threaded tip.

Knobs for Practice Green Flag

Sticks STD20822 - Fits 3/8" diameter rods only **STD20522** - Fits 1/2" diameter rods only STD20322 - Base only



Royaline Flag Sticks

STD26995 - White, 5' (1.5m)

STD26100 - White, 7.5' (2.3m)

STD26915 - White/Red Stripe 5' (1.5m)

STD26101 - White, 7.5' (2.3m)

STD26102 - White/Blue/Red Stripe, 7.5' (2.3m)

STD26103 - White/Black British Stripe, 7.5' (2.3m)

STD26104 - White/Blue Stripe, 7.5' (2.3m)

STD26105 - White/Green Stripe, 7.5' (2.3m

STD26106 - White30" Black Bottom, 7.5' (2.3m)



STD26107 - Pink, 7.5' (2.3m)

STD26108 - White/Pink Stripe, 7.5' (2.3m)

STD26110 - Yellow 7.5' (2.3m)

STD26111 - Yellow/Black Stripe, 7.5' (2.3m)

STD26112 - Yellow/30" Blck Bottom, 7.5' (2.3m)

STD26120 - Red, 7.5' (2.3m)

STD26121 - Red/White Strip e, 7.5' (2.3m)

STD26130 - Black, 7.5' (2.3m)

STD26140 - Optic Yellow, 7.5' (2.3m) **STD26998 -** White, 8' (2.4m) & 10" (3m)

STD26988 - Yellow, 8' (2.4m) & 10" (3m)



Practice Green Sticks

GPS1100 - White Practice Green Flag stick w/ base and T-Top GPS1101 - Yellow Practice Green Flag stick w/ base and T-Top

GPS1102 - Black Practice Green Flag stick w/ base and T-Top

Our Practice Green Stick includes the heavy metal black base and a decorative black T-Top to enhance your practice green flag. Ask for specials when ordering your flag and practice green stick together. Practice Green stick comes in white, black and yellow. Ask about other colors and striping options. 30" Plain or Striped





STD20322







Plastic Practice Cup STD18100



Smart-Fit Cup STD18222




Smart-Fit Cup STD18333



Aluminum Practice Green Cup STD18150



Aluminum Cup STD18303



STD26300

Junior Tournament Rods

STD20200 - White, Solid rod only

STD20225 - Yellow, Solid rod only

STD20201 - Black/White, Striped rod only

STD20202 - Red/White, Striped rod only

STD20203 - Green/White, Striped rod only

STD20226 - Black/Yellow, Striped rod only

Logo Cups







Special Event Cup

Special Event Cups

STD18600 - White, 6" Steel, 8" Steel, 8" Plastic **STD18700 -** White, 6" Steel, 8" Steel, 8" Plastic **STD18775** - White, 6" Steel, 8" Steel, 8" Plastic STD18600P - Pink, 6" Steel, 8" Steel, 8" Plastic **STD18700P** - Pink, 6" Steel, 8" Steel, 8" Plastic **STD18775P -** Pink, 6" Steel, 8" Steel, 8" Plastic



Podiums MAXELEWAH BAG DROP

Deluxe Podium GP1200

This is one of our best sellers. It has a sloped lid that is hinged with storage underneath. On the back, you'll find two hinged doors that open for lots of storage with a shelf in the middle. 2"x2" frame construction finished off with trim top and bottom. Add your logo and casters to finish it off. 32"W x 18"D x 46"H

Deluxe Podium w/ Logo

GP1200C

Our popular GP1200 with a logo included. It has a hinged sloped lid with storage underneath. On the back, you'll find two hinged doors that open for lots of storage with a shelf in the middle. 2"x2" frame construction finished off with trim top and bottom. Add casters to finish it off. 32"W x 18"D x 46"H

Tournament Podium w/ Logo

GP1300C

Our tournament podium includes your logo. **GPUMBRELLA** Add umbrella holders to any podium.

Grand Podium GP1450

The Grand Podium looks great at the clubhouse. It has a flat top work area and three doors on the back that open up to plenty of space for the busiest clubs. It also has built-in shelves or extra storage, and can be ordered with the valet racks on the doors to keep keys organized. Add your logo and it will impress anyone. 63"wide X 21" deep X 47" high



Standard Podium

GP1000

This full-size podium is sure to fit your needs. The top is hinged for storage underneath and has two doors on the back for extra storage. Add your logo to make it your own. 20"W x 20"D x 41"H



Standard Podium w/ Logo

GP1000C

Our standard podium includes your logo.

GP1000CW - Caster option. Available on all podiums.



Tournament Podium

GP1300

This is our smallest full-length podium and is perfect for the starters area. It has a hinged lid and one door on the back. Add your logo and casters to complete it. 30"W x 18"D x 41"H



Stately Podium

GP1550

Full sized podium has hinged opening lid and doors with storage shelves. Pencil stop. Can be Customized. Many color combinations available.



Invitational Podium

GP1350Full sized podium has hinged opening lid and doors with storage shelves. Pencil stop. Can be Customized. Many color combinations available. 30"W x 18"D x 41"H



All plastic products are made with recycled plastic

GP2010

This small, basic podium can be used for special events. It has a hinged lid that opens for storage.

GPCASTERS Add this caster upgrade to any podium to make moving easy.

GP2015

Permanent mount podium on post.





22k Capacity Ball Washer

BW-001N

Stainless steel and aluminum construction cleans 22,000 balls per hour. Dual brush cleaning. Flow thru hopper. Adjustable drain. High pressure water cleaning system. 38"L x 18"W x 39"H



13k Range Ball Dispenser

BD-002 - Manual BD-001 - Electric

13,000 ball capacity minimizes refilling throughout the day. Quiet electric dispenser. Adjustable ball drop. Rust resistant. Variety of token and wireless electronic options. 71"H x 36"W x 40"D



Replacement Discs

EP-200 - Disc Set

Complete Disc set consists of 21 discs assembled with rods and bushings.

EP-019AA - Single Disc

Individual replacement discs are unlike other pickers, state-of-the-art composite discs can be replaced separately.



Replacement Picker Baskets

EP-020AX

High back split baskets with built in handles. holds aprox. 250 balls. Two baskets per gang. 19"L x 12"H x 10"W

69 | JFMGolf.com | Call Today! 909-902-1012 | /(



Driving Range Dividers

GRD100 - This divider measures 2"x4"x42", lays flat and includes 3 spikes to hold it in place.

GRD101 - This divider is a 2"x4"x42" that sits on edge vertically and includes 3 spikes.

GRD102 - This divider has a 2"x 4"x48" base with a 6" divider fin that has a cutout handle. You can also add your own logo.

GRD103 - This divider is the same as are GRD102, but features a foot pad on each end.

GRD104 - Logo Arch Divider has a 2"x4"x48" base with 8" arch top to add your course logo to. Single or double-sided.

GRD105 - Logo Arch Divider. Same as GRD104, but it sits on top of a foot pad on each end. Single or double sided, and you can add your logo.

GRD110 - Deluxe Arched Divider. This is our tallest divider that gives the golfer a little extra protection and looks great doing it. It's 48" long with foot pads on each end and is 12' high. Your logo can be added to single or double-sided models.



THE STATE OF

ALUE OF

GB100 - Holds up to 150 balls

GB200 - Holds up to 250 balls

GB300 - Holds up to 350 balls Replace your old ball trays with these Ball Crate Dispensers. They are the perfect height sitting at the edge of that mat or on turf, and balls dispense a few at a time. They come with an aluminum gate that holds balls in place until they're ready for use. They come in three sizes from 150-350 balls. Add your logo to impress your guests.





and the

Proper Divot Pattern Easels

\$380 - Proper Divot Pattern Easel 16"x24" engraved, laminated plastic that is durable and will last for years. Single-sided.

\$380D - Proper Divot Pattern Easel,16"x24", double-sided.

\$382 - Proper Divot Pattern Easel engraved laminated plastic with 2"x2" plastic lumber frame and arch, 24"x32". Single-sided.

\$382D - Proper Divot Pattern Easel, 24"x32", Double-sided.



S382

\$380



GSC100 - Scorecard Caddie on post. This caddie has a hinged lid that opens to three sectioned areas for scorecards, pencils and tees. Includes a 4"x4"x60" plastic lumber post. Add your logo! 12" x 16 ½" x 6 ½"

GSC101 - Scorecard Caddie only, no post.

GSC100P - Scorecard Caddie on post and base. Need to make it portable? This one is for you.



Presidential Score Card Caddie

GSC400 - with 4" x 4" x 60" post Presidential Score Card Caddie has room for all your necessities. This can be customized to fit your needs.



Tabletop Score Card Caddie

GSC120

Sits on a counter or table. Can be Customized. 16" x 12" x 6 ½"





Score Card Center

dry? Look no further. A JFM exclusive, this newly designed score card caddie has a smooth pullout drawer with four sections designed to keep water and dirt out. The housing is sealed, and the front features a

magnetic closure to keep the face shut. Includes a 4"x 4"x 60" post.

Add your logo to the front or top. 20 1/4" x 21" 1/2" x 20"

GSC300

Want to display your scorecards, pencils, tees and ball mark tools in a big way? This one has an open top and a hinged door on the back for lots of storage. It can be ordered with a removable or hinged lid. Add your logo to make it special. 24" x 20" x 40"





Double-sided Dry Erase

GSB101DE - Score Board 48"x48" Double-sided dry erase. Solid plastic lumber construction with plenty of reinforcement. A popular option with dry erase boards on both sides. Comes with heavy duty casters to make moving the score board easy on and off the course. Add your logo to the top arch area.

Score Board

GSB100CB - Score Board 48"x48" Double-sided cork board **GSB100DECB** - Score board, 48"x48". Double-sided with dry erase on one side, cork board on the other.

GSB101DE - Score Board, 48"x96". Double-sided dry erase **GSB101CB -** Score Board, 48"x96". Double-sided cork board **GSB101DECB -** Score board, 48"x96". Double-sided with dry erase on one side and cork board on the other.



Shoe Cleaner Stations

Small Shoe Cleaner Station

GSCS106

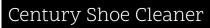
Aids golfers to clean shoes. Made to be used with compressed air to blow off dirt from shoes. Grass clippings and dirt fall through grate into a removable tray. Can be customized with logo or graphics fit to your needs. Includes air wand. Compressor & hose not included. 26" x 21" x 39"



STANDARD GOLF COMPANY

GSCS105

Sold separately Air compressor housing to conceal our air compressor.



GSCS108

With beautiful routing and trim, this is our best looking shoe cleaner. All plastic lumber construction panels mounted on a sturdy 2"x2" frame. Grass is blown off the golfer's shoes and the debris falls through a grate into a pull-out drawer below for easy cleaning.

GSCS109 - Century Air Compressor Housing. Matches the shoe cleaner (not shown). 30"W x 18"D x 41"H



GSCS105 Sold separately. Air compressor housing to conceal our air compressor.



Scrusher w/ Tray

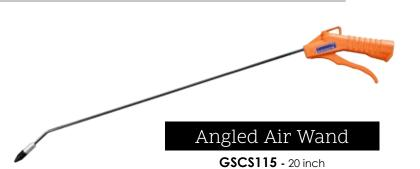
GSCS120

Tray collects the grass and dirt that is removed with the Scrusher. Includes Scrusher and Tray.



Air Compressor

GSCS104 - Makita Big Bore, 2 hp The only air compressor to fit our housings perfectly.





Blue Recoil Hose

GSCS117 - 1/4"X15 ft.

Mid-Size Shoe Cleaner Station

GSCS107 - Mid size shoe cleaner station Aids golfers to clean shoes. Made to be used with compressed air to blow off dirt from shoes. Grass clippings and dirt fall through grate into a removable tray. Can be customized with logo or graphics fit to your needs. Includes air wand. Compressor & hose not included. 35 ¾ x 22 x 38 ¼"

JFMGolf.com

Stakes

Basic Budget Stake

GS1112 - 2" x 2" x 12"

GS1118 - 2" x 2" x 18" **GS1124** - 2" x 2" x 24"

GS1132 - 2" x 2" x 32"

GS1136 - 2" x 2" x 36"

When ordering, please specify: color, length, hook, hole or speed slot.

Square Traditional Stake

GS1312 - 2" x 2" x 12"

GS1318 - 2" x 2" x 18"

GS1324 - 2" x 2" x 24"

GS1332 - 2" x 2" x 32" GS1336 - 2" x 2" x 36"

When ordering, please specify: color, length, hook, hole or speed slot.

Bevel Top Stake

GS1412 - 2" x 2" x 12"

GS1418 - 2" x 2" x 18"

G\$1424 - 2" x 2" x 24" **GS1432** - 2" x 2" x 32"

GS1436 - 2" x 2" x 36"

When ordering, please specify: color, length, hook, hole or speed slot.

Fluted Stake

GS1212 - 2" x 2" x 12"

GS1218 - 2" x 2" x 18"

GS1224 - 2" x 2" x 24"

GS1232 - 2" x 2" x 32" **GS1236** - 2" x 2" x 36"

When ordering, please specify: color, length, hook, hole or speed slot.

Rope & Chain Stakes

These 2x2 recycled plastic stakes will not rust or need repainting. Maintenance free and available in a variety of colors and lengths.

Hazard & OB Stakes


















See page 32 for Decorative post options



Hazard & OB Stakes










Stake Color Options



GS2000

Bucket of markers with 4" vinyl cap on recycled plastic 2"x2"x8" post. Delivered to you in quantities of 25 in a handy reusable bucket. Available in Green/White, Blue/White, Red/ White, & Yellow/White,



Our 4"x4" posts are available with three cut styles on top. A)
Fluted; B) Traditional; C) Chamfer. Most popular lengths are 12",
18" and 24", but you can order them in just about any length
and we can add your logo.

GS1512 - Rope & chain post 4" x 4" x 12"

GS1518 - Rope & chain post 4" x 4" x 18"

GS1524 - Rope & chain post 4" x 4" x 24"

Multi-Color Posts

GS1512M - 4" x 4" x 12" w/ 2 spikes


GS1518M - 4" x 4" x 18" w/ 2 spikes **GS1524M** - 4" x 4" x 24" w/ 2 spikes

Can be used in many ways on the course. Use with rope and chain, or as a traffic diverter to keep traffic off designated areas.

When order please specify: color, length, hook, hole and top style.

Polypropylene Rope

 $\label{eq:GRC100} \textbf{GRC100} - 1/4" \times 1000"$ Available in: green, green with white, yellow, white & black. A standard in the golf industry, this hollow braided rope is available in many colors. Call for quantity discounts.



Striped Stakes

These striped stakes are all 100% plastic lumber construction, NOT vinyl. They can be ordered in any color or length.

> G\$1332\$ - 2" x 2" x 32" **GS1348S** - 2" x 2" x 48"



Enter/Exit Stakes

SC100 - Enter Stake 2" x 1" x 18" on one spike.

SC101 - Exit Stake Laminated Plastic 2" x 1" x 18" on one spike.




Square Multi-Color Stakes

GS1312M - 2" x 2" x 12" w/ spike **GS1318M** - 2" x 2" x 18" w/ spike

GS1324M - 2" x 2" x 24" w/ spike **GS1332M** - 2" x 2" x 32" w/ spike

2" x 2" stakes are manufactured to suit your needs. Many color and length combinations are available. Call to discuss special needs. *See page 12 for more options.



Vertical Distance Markers

GM120V

4" x 24" on 2 spikes. These markers are great for informing golfers on the course. Made from engraved laminated plastic. They can be engraved with any message of your choice.



Scatter Barriers

GCSB148

48" long – Made of 4"x4" material with engraved message.

GCSB172


72" long- Made of 4"x4" material with engraved message. Custom messages also available. Please call for other options.





Beveled Tee Marker

GTM1400 4" x 4" x 6" with steel spike. Available in any color.



Triangle Tee Marker

GTM1040With steel spike.
Available in any color.



Cube Tee Marker

GTM1000 4" x 4" with steel spike. Available in any color.



 $\begin{tabular}{ll} \textbf{GTM1010} \\ \begin{tabular}{ll} 4" \times 4" \times 6" \mbox{ with a steel spike. Available in any color.} \end{tabular}$



Custom Laminated Tee Marker

GTM1800 - Call for a Quote
Any shape, size or color.
Let us design your perfect custom marker.



Broken Tee Caddies

GBT100 - 9" x 7" x 4" Made with wire mesh bottom. **GBT101 -** Made with wire mesh bottom. 9" x 7" x 2 ½" **STD100600 -** 6-1/2" x 8-1/4" Made with wire mesh bottom.

GTM1010S - w/ vinyl stripe

With spike. Available in any color.





Trash & Recycled Signs Available





Round Slatted Trash Container

GT1810 - 10-gal. 20"x20"x22"

GT1820 - 20 gal. 20"x20"x24"

GT1832 - 32 gal. 20"x20"x32"

Our slatted enclosure houses a rigid liner and features a lift-off lid. Available in many colors and sizes.



Slatted Trash Container

Replacement donut or solid lid only. Solid recycled plastic.

GT1050 - with lid and liner Holds 5 gallon bucket. Order with solid lid or open donut lid. 14" x 14" x 17"





Square Slatted Trash Container

GT1120 - 26" x 19 ½" x 23 ¾", 20 gallon **GT1132 -** 26" x 19 ½" x 29", 32 gallon

GT1144 - 26" x 19 ½" x 33 ¼", 44 gallon The slats and frame are all plastic lumber construction, while the enclosure houses a Rubbermaid trash can. Features a lift-off lid for easy access.







Custom Message

Trash Ring Customized lids can be special ordered with y our preferred message.

Square Top Load Trash Container

GT1010 - 10-gal.19"x19"x19"

GT1020 - 20 gal. 24"x24"x24"

GT1032 - 32 gal. 26"x26"x31"

GT1044 - 44 gal. 31"x32"x33"

All plastic lumber construction with 2"x4" frame and routed pattern panels. Lift-off

lid and rigid liners included.





Side Load Trash Container

GT2116 - 16 gal. 16"x16"x36 GT2126 - 26 gal. 19"x19"x36"

GT2126C - 26 gal. with logo

Recycle Side Load

GT2226 - Single Unit 19" x 19" x 36"

GT2226T - Triple Unit 54" x 19" x 45"

GT2226D - Double Unit 37" x 19" x 45"

This Recycle waste enclosure is a great

way to promote recycling. They can be ordered in Single, Double and Triple units.

Includes a hinged door and a 26 gallon

rigid liner. Order in Blue or the color of

Trash Container

your choice.

GT2100A - Add Ash Tray
All plastic lumber construction, routed pattern panels and a 2"x2" frame makes them good-looking and very durable. 26 gal. size has hinged door for easy trash removal. Included rigid liner and optional ash tray for the top. The 16 gal. size has a lift off lid, with an optional trash door flap. Add your club logo.

Top Load Trash Container

GT2016 - 16 gal.

GT2026 - 26 gal. 18"x18"x34" All plastic lumber construction. Features a lift-off lid to access the rigid trash liner and is available in all colors. Add your logo



Century Curve Top Trash Container

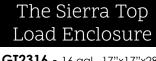
GT2526 - Single Unit 19"x19"x37"

GT2526D - Double Unit 38"x19"x37" GT2526T - Triple Unit 57"x19"x37"

The Century Curve top adds new style to your course. All plastic lumber construction mounted to a sturdy 2"x2" frame holds a 26 gallon liner. Available in Single, Double and Triple units. Add your logo.



GT1526 - 26 gallon - 18" x 18" x 34" Century Top Load Enclosure. Plastic lumber construction with a 2"x2" frame. Includes rigid liner.



GT2316 - 16 gal., 17"x17"x28" GT2326 - 26 gal., 19"x19"x35" All plastic lumber construction featuring a lift-off

lid. Includes a rigid liner.



The Baywood Trash Container

GT2025 - 26 gal., 19"x19"x35" This popular trash enclosure features a top-load configuration with a hinged lid and flap that seals the trash to keep birds and insects out. Order in any color and add your logo.



The Sea Villages Side Load

GT1350 - 26 gal., 18"x18"x42" Featuring all plastic lumber construction, this enclosure has a top lid that lifts off for trash removal. Includes a rigid liner and two trash flaps.



Beechwood Side Load Trash Enclosure

GT1246 - 16 gal., 17"x17"x31 Plastic lumber construction with hinged lid. Includes rigid liner. Personalize it with your own logo.



88



Double Trash Container

GT2926D

Includes two 26 gallon trash liners.
Wording can be customized to fit your needs.
37" x 19" x 45"



Double Recycle Center

GT2926DT

This double recycle center will help keep your course and the environment clean. This unit holds two 26 gallon rigid liners and features hinged doors and sturdy construction.

Customize to fit your needs
37"x19"x45"

Square Trash Liners

TLS16 - 16 gallon **TLS26 -** 26 gallon





Towel Center

GT3000
Includes a 26 gallon trash liner and shelves for towel placement. Can be configured in different ways depending on your specific needs. Logo optional.

36 1/2" x 19" x 45"



Ice Chest Cabinet

GW4500

Holds a 54 at. Igloo cooler, 2 - 26 gallon trash liners and storage. Verbiage of your choice. Logo optional. 68" x 20" x 40"



Triple Towel Stop

GT3015
Three containers are designed to hold water, clean towels and dirty towels.
Housing contains three 10 gal. rigid liners and features a lift-off lid.

All plastic products are made with recycled plastic Call Today! 909-902-1012

Water Coolers igloo.

Igloo 54qt. Ice Chest

Mar wier

GW2250 - 54 quart



GW2200 - 10 gal.



GW2001 Cup Dispenser Mounting Bracket

GW2002 Igloo **Cooler Spigot**



Round Slatted Water Cooler Enclosure

Round Slatted Enclosure houses an Igloo 10 gal. cooler (not included) Add a cup dispenser to make it complete.

GW1304 - Mounted on 6"x6"x60" post. **GW1305** - On 6"x6"x36" post and base. **GW1300 -** Housing only. Holds a 10 gal. igloo cooler and features a hinged door for easy access.

Round Slatted

Water Cooler Station

GW1303 - On a Tripod. All plastic lumber construction, mounted on a tripod with sturdy 2"x4" legs. Hinged door in front.



10

GOBELETS CONE WATER CUPS 41/2 OZ. / 115ml

Cone Cups **GWCUP** Case of 5000 cone cups, 4.5 oz.



GW2000 Cup dispenser for 4 & 4.5 oz. cups

Folding Cooler Tripod

igloo

GW1200Perfect for temporary water needs on the course. Conveniently folds up for easy storage. 19 x 19 x 39"



Water Cooler Enclosure

GW1002 - 20 ½" x 20 ½" x 72", Enclosure on post holds an internal cup dispenser and a 10 gallon igloo cooler. Comes w/ 6"x6"x60" post

GW1002NP - Enclosure only, no post



Water Cooler Enclosure

GW1000

Holds 10 gallon igloo cooler. Cup dispenser mounts on inside giving you access from the base of the unit.

mounts on 6" x 6" x 60" post
Portable base option also available. 19 x 19 x 34"



Deluxe Canopy Water Cooler

GW1151

Holds a 10 gallon Igloo water cooler (not included). Cup dispenser mounts on the inside (not included). Various color combinations are available. 28"W x 25"D x 70"H

Classic Cooler Station

GW1175

Holds a 10 gallon Igloo cooler (not included).
Cup dispenser mounts on the inside (not included).
Locking rear access door. 20 ½ x 20½ x 72"

Double Water

Cooler Enclosure GW1152

Deluxe Double Water

Houses two 10 gal. Igloo coolers and two cup dispensers (not included). All plastic lumber construction, built to last with a 2"x4" frame.

Cooler Station

Holds two 10 gallon Igloo coolers (not included). Contains two trash containers and a cup dispenser. 53 x 25 x 72"



GW1100

GW1101

Holds a 10 gallon Igloo water cooler (not included), an internal cup dispenser (not included) and enclosed trash container. Has closing trash door. Your club logo or graphic can be added for an additional fee. 28"W x 25"D x 70"H



Deluxe Double Cooler Station

GW1102

Holds two 10 gallon Igloo coolers (not included).
Contains two trash containers and two cup
dispensers. Great option for high traffic areas or a
driving range. 46" x 21" x 72"







Small Beverage Station

GW4000

Small Beverage Station. Designed to house an ice/ water dispenser (not included). All plastic lumber construction includes two cup dispensers, lid dispenser, and straw dispenser. Also includes a 26 gal. trash container and two hinged doors for storage. Unit can be modified to fit your needs.



Beverage/ Serving Station

GW4075

Features pull out drawers, Enclosed lower storage with shelving. Included Cup Dispensers, Lid Dispenser and Straw Dispenser. Large open center for serving your favorite beverages. If you can dream it we can make it. Call us with your ideas and we can design one for you.



Beverage/ Convenience Station

Beverage Station/

Serving Station

GW4025

Features a full-length water cooler station on the left that houses a 10 gal. Igloo cooler. On the right, it features a serving area for coffee or beverages of your

choice. As an option, you can add a 108 qt. ice chest

where the serving area is. A two-hinge door offers

additional storage.

GW4050

Features a full-length water cooler on the left that houses a 10 gal. Igloo cooler and a cup dispenser/trash enclosure below. In the middle, it features a 108 qt. ice chest-and on the right, a cup, lid and straw dispensers with an additional trash enclosure below. This unit can be configured many different ways. Give us a call and let us design one to fit your needs.



Commercial Ice Machine

GWIM

This machine is capable of producing 470 lbs. of cubed ice in 24 hours, while the storage bin holds 180 lbs. Includes a 3 year mfg. warranty on parts and labor and a 5 year warranty on the evaporator and compressor.



GWIWFM

After a hot day on the course, nothing quenches like a cold drink. This model dispenses both water and ice and can make 425 lbs. of ice in 24 hours. A 50 lb. ice storage bin makes sure no one runs out. Includes a 2 year warranty.



GWIWM

Capable of producing 270 lbs. of ice in 24 hours, this 115-volt, air-cooled machine features an ice bin that holds 12 lbs. of ready ice. We recommend a high quality water filter that we also have available. Looking for something else? We offer a wide variety of machines to suit your needs.



GWCD

Brew up to 1-1/2 gallons of coffee and keep it hot for at least four hours. 13"D x 23"H.



Round Ice Tea Dispenser

GWIT

Stainless steel construction, holds 3 1/2 gallons. 10W x 20H







D

Water Fountains

- A. **GWDF4405 Wall Mount Outdoor Drinking Fountain** Stainless steel powder coated for long-lasting good looks.
- B. GWDF4400 Outdoor Pedestal Drinking Fountain Hooks into your water supply. Powder coated stainless steel prevents corrosion and keeps it looking good for years. 14"Wx14"Dx40"H
- C. GWDF4420 Outdoor Bottle Filling Station with Drinking & Pet Fountain

Keep both man and beast hydrated on the course with this powder coated stainless steel fountain. 26"Wx31"Dx64"H. This unit can also be ordered as a bottle filling station only, with or without drinking fountain.

- D. GWDF7001 Vented & Refrigerated, non-filtered stainless steel cabinet Please specify if your application is for indoor or outdoor use. 12"x12"x38" may vary.
- E. GWDF4405BF Wall Mount Bottle Filling Station Powder coated stainless steel. 10"Wx19"Hx32"H
- F. **GW4408 HydroBoost Bottle Filling Station** Stainless steel, powder coated. 14"Wx14"Dx64"H
- G. GWF100 Drinking Fountain with Recycled Plastic Cover
- H. GWDF4450 Outdoor Drinking fountain with pedestal arm

Ice Chest Enclosures

GW3100 - Ice Chest & Trash Enclosure 54 qt. Igloo ice chest and 26 gal. trash enclosure. Trash liner and ice chest included.

GW3000 - Ice Chest Enclosure Houses a 54 qt. Igloo Ice chest with hinged lid. 31" x 20" x 29"







Double Ice Chest Enclosure

GW3001 This model houses two 54 qt. Igloo Ice chests with dual hinged lids. 58" x 20" x 28"



G





Large Ice/Cooler Box

GW3700 - Tall Model - 41"W x 21"D x 39"H **GW3701 -** Low Model - 41"W x 21"D x 22"H

This solid recycled plastic unit contains one 54 qt. section and one 108 qt. section of custom food grade liners with drains. Dividers are included if you like to keep items separate. Split hinged lids with lift supports for easy access. Fully sealed and insulated to keep everything cold. 162 qt. total capacity.



Small Ice/Cooler Box

Features all recycled plastic construction and can be configured with short or tall legs. Fully sealed and insulated, it includes a custom foodgrade liner with a drain. Dividers are included to keep your items separate. Hinged lids have lift supports for easy access.

GW3500 - 54 qt. capacity. Tall Model - 23"W x 21"D x 32"

GW3501 - 54 qt. capacity. Low Model - 23"W x 21"D x 22"H

GW3500D - Tall Model - 45"W x 21"D x 32"H

 $\label{eq:GW3501D-Low Model - 45"W x 21"D x 22"H Includes two separate 54 qt. coolers for a total of 108 qts.}$

GW3500T - Tall Model - 67"W x 21"D x 32"H

GW3501T - Low Model - 67"W x 21"D x 22"H

Includes three split hinged lids for easy access to three separate 54 at. coolers. 162 qt. capacity.



Double Ice Chest

GW3501DDouble 54qt Ice chest with food grade liners.





Medium Ice/Cooler Box

GW3600 - Tall Model - 78"W x 21"D x 39"H **GW3601 -** Low Model - 78"W x 21"D x 22"H

Medium Single ice/cooler box can be configured with short or tall legs. All Recycled plastic construction. Custom Food Grade Liner with drain. Dividers are included if you like to keep items separate. Split hinged lids when lift supports for easy access. Fully sealed and insulated to keep everything cold. 206 qt. Capacity.







Warranty

You are sure to be pleased with the products we manufacture, as all products include a 1 year warranty from the date of purchase.

Credit Terms

Payment of invoice is due in full on the due date. Payments are accepted by Visa, Mastercard, American Express, bank or cashier's check, cash or money order. Some orders may require a deposit. Credit applications and credit checks are required for standard credit terms.

Pricing

All prices are F.O.B. shipping point unless otherwise arranged at time of order. Prices subject to change at any time without notice.

Environment

Being conscious of the earth's resources is important to us at J.F. Manufacturing, Inc. We proudly use recycled plastic in all of our plastic products.



Plastic Products Made with 100% Recycled Plastic



Proudly Made in the US

HAVE A CUSTOM OR LARGE ORDER? OR YOU DON'T SEE SOMETHING YOU NEED?

There is no job that is too big or too small. Our lead times are shorter than our competitors. Our product line is also not limited to what you see in our catalog. If you have something you are looking for, or have seen another item in another catalog, please give us a call today. We have great pride in producing products of the highest quality while providing competitive pricing. We look forward to serving you by crafting your next special golf course accessory order.



GO GREEN

Thank you for using J.F. Manufacturing, Inc. for your recycled plastic lumber needs. When you purchase our products you help us in our efforts to keep reusable plastics out of the landfills. Our customers have helped keep millions of milk jugs and plastic bottles from going to waste. Every pound of lumber saves approximately 10 milk jugs. These materials can be recycled over and over again and will last and look great for many years. We only use the purest and cleanest materials so you can be sure you will receive the highest quality products possible and our manufacturing process is second to none. When you choose our products you are not only helping the environment, but you are helping save our planet's natural resources.

